



## Freshness For Healthy Living

Quality, Design and Innovation




SBNes 4265







**2.4"** Touchscreen Display: Located behind the appliance door, this high-resolution and high-contrast 2.4" touchscreen display can be read from any angle. Stored menu options are Intuitive and easy-to-operate.



**BioFresh:** When stored at Biofresh's precisely maintained temperature of 0°C and correct humidity level, nutrients in your food are retained. Our BioFresh drawers fully extend on telescopic rails and feature a self-closing mechanism.

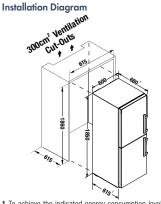


VarioSpace: This freezer includes drawers and glass shelves that can be conveniently removed to create extra storage space. It's Liebherr's very practical solution to quickly accommodate even bulky items. An all-round carefree package for your food: the **SBNes 4265** freezer with BioFresh. From our BluPerformance range, this appliance combines perfect cooling performance for long-lasting freshness, ample storage space, and a classic design. Both BioFresh drawers run on telescopic rails and provide optimal storage conditions for your groceries at a temperature of just above 0°C in combination with ideal humidity.

Our IceMaker has a fixed water connection and provides ice cubes for every occasion. The SuperFrost function allows food to be frozen quickly. And if you need extra storage space, VarioSpace makes it possible.

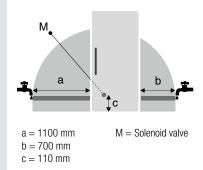
SBNes 4265	Bio	No	Ice	Soft	Soft	Smart
Premium	Fresh	Frost	Maker	System	Telescopic	Steel

Energy consumption (kWh/yr) I Star rating	204   5.5
Compressors	1
Total Usable Litres	298
Refrigerator Usable Litres	172
Freezer Usable Litres	126
BioFresh Usable Litres	Included above
Control system and display   Child proof	2.4"Touch display   Yes
PremiumPlus lighting	Yes
Sabbath mode	Yes
DuoCooling	Yes
SoftSystem hinge - assists closure	Yes
Door open I Temperature : alarms	Yes   Yes
BioFresh drawers on telescopic rails	2
SuperFrost   VarioSpace	Yes   Yes
Freezer drawers I Ice cube drawer	4   1
IceMaker   Ice cube capacity (kg/24h)	Yes   1.2
Stainless steel hose supplied (m)	1.5
Stainless steel door with SmartSteel	Yes
Stainless steel walls with SmartSteel	Yes
Default hinge	Left
Voltage (V)   Rated Current (A)	220 - 240   1.4
Made in	Germany



1 To achieve the indicated energy consumption level, the wall spacers provided with the appliance must be used. This increases the appliance depth by approximately 1.5 cm. If the wall spacers are not used, the appliance will remain fully functional, but will have a slightly higher energy consumption level.

Water Connection



Plumbing must be installed adjacent to the side of the appliance which contains the IceMaker. Water pressure must be between 0.15 MPa and 0.6 MPa (1.5 bar - 6 bar)

Important information: For Side-by-Side installation the freezer or the appliance with freezer compartment must be installed on the left as viewed from the front to prevent possible formation of condensation.

Note: Whilst every effort is made to ensure all specifications and information in this flyer are accurate, Liebherr reserves the right to make changes without notification. Where actual appliance measurements, specifications, and ratings are crucial, we recommend that the actual appliance installation instructions that accompany each appliance be checked. Liebherr will not be liable for any loss.